PRODUCT MONOGRAPH INCLUDING PATIENT MEDICATION INFORMATION

BRIDION[®]

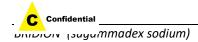
sugammadex (as sugammadex sodium) 100 mg/mL solution for intravenous injection Selective Relaxant Binding Agent

Merck Canada Inc.

16750 route Transcanadienne Kirkland, QC H9H 4M7 www.merck.ca Date of Initial Authorization: FEB 04, 2016

Date of Revision: OCT 18, 2021

Submission Control Number: 234372



RECENT MAJOR LABEL CHANGES

4 Dosage and Administration, 4.2 Recommended Dose and Dosage Adjustment, Obese Patients	02/2021
1 Indications, 1.1 Pediatrics	10/2021
4 Dosage and Administration, 4.2 Recommended Dose and Dosage Adjustment, Pediatrics	10/2021
4 Dosage and Administration, 4.4 Administration	10/2021
7 Warnings and Precautions, 7.1.3 Pediatric	10/2021

TABLE OF CONTENTS

Section	ns or s	ubsections that are not applicable at the time of authorization are not listed.
RECEN	T MAJ	OR LABEL CHANGES2
TABLE	OF CC	ONTENTS2
PART I	: HEAI	TH PROFESSIONAL INFORMATION5
1	INDIC	CATIONS5
	1.1	Pediatrics5
	1.2	Geriatrics5
2	CONT	RAINDICATIONS
3	SERIC	OUS WARNINGS AND PRECAUTIONS BOX6
4	DOSA	GE AND ADMINISTRATION6
	4.1	Dosing Considerations6
	4.2	Recommended Dose and Dosage Adjustment6
	4.3	Reconstitution9
	4.4	Administration9
	4.5	Missed Dose
	4.6	Image Acquisition and Interpretation10
	4.7	Instructions for Preparation and Use10
	4.8	Radiation Dosimetry10
5	OVER	DOSAGE
6	DOSA	AGE FORMS, STRENGTHS, COMPOSITION AND PACKAGING
	6.1	Physical Characteristics
	6.2	External Radiation11

7	WAR	NINGS AND PRECAUTIONS	11
	7.1	Special Populations	. 14
	7.1.1	Pregnant Women	. 14
	7.1.2	Breast-feeding	.15
	7.1.3	Pediatrics	. 15
	7.1.4	Geriatrics	. 15
8	ADVI	ERSE REACTIONS	16
	8.1	Adverse Reaction Overview	. 16
	8.2	Clinical Trial Adverse Reactions	. 16
	8.2.1	Clinical Trial Adverse Reactions – Pediatrics	. 18
	8.3	Less Common Clinical Trial Adverse Reactions	. 19
	Not a	applicable	. 19
	8.4 Quar	Abnormal Laboratory Findings: Hematologic, Clinical Chemistry and Other ntitative Data	. 19
	8.5	Post-Market Adverse Reactions	. 19
9	DRU	G INTERACTIONS	19
	9.1	Serious Drug Interactions	. 19
	Not a	applicable	. 19
	9.2	Drug Interactions Overview	. 19
	9.3	Drug-Behavioural Interactions	.20
	9.4	Drug-Drug Interactions	. 20
	9.5	Drug-Food Interactions	.21
	9.6	Drug-Herb Interactions	.21
	9.7	Drug-Laboratory Test Interactions	.21
10	CLIN	ICAL PHARMACOLOGY	22
	10.1	Mechanism of Action	.22
	10.2	Pharmacodynamics	.22
	10.3	Pharmacokinetics	.22
11	STOR	RAGE, STABILITY AND DISPOSAL	25
12	SPEC	IAL HANDLING INSTRUCTIONS	25
PART	II: SCIE	ENTIFIC INFORMATION	26

13	PHARMA	CEUTICAL INFORMATION	26
14	CLINICAL	TRIALS	27
	14.1	Trial Design and Study Demographics	27
	14.2	Study Results	32
	14.3	Comparative Bioavailability Studies	38
	14.4	Immunogenicity	38
	14.5	Clinical Trials - Reference Biologic Drug	38
15	MICROBI	OLOGY	39
16	NON-CLI	NICAL TOXICOLOGY	39
	16.1	Comparative Non-Clinical Pharmacology and Toxicology	40
17	SUPPORT	ING PRODUCT MONOGRAPHS	40
PATIEN		ATION INFORMATION	41

PART I: HEALTH PROFESSIONAL INFORMATION

1 INDICATIONS

BRIDION[®] (sugammadex sodium) is indicated for reversal of moderate to deep neuromuscular blockade induced by rocuronium or vecuronium in adults undergoing surgery.

1.1 Pediatrics

Pediatrics (2-17 years of age): Based on the data submitted and reviewed by Health Canada, the safety and efficacy of BRIDION[®] in pediatric patients has been established. Therefore, Health Canada has authorized an indication for pediatric use. BRIDION[®] is indicated for reversal of neuromuscular blockade induced by rocuronium or vecuronium in adolescents and children 2 years of age or older undergoing surgery. (see 7.1.3 Pediatrics)

Pediatrics (<2 years of age): Based on the data submitted and reviewed by Health Canada, the safety and efficacy of BRIDION[®] in pediatric patients under 2 years of age has not been established; therefore, Health Canada has not authorized an indication for use in children below the age of 2.


1.2 Geriatrics

Evidence from clinical studies and experience suggests that use in the geriatric population is not associated with clinically meaningful differences in safety or effectiveness. (see 7.1.4 <u>Geriatrics</u>)

2 CONTRAINDICATIONS

BRIDION[®] is contraindicated in patients who are hypersensitive to this drug or to any ingredient in the formulation, including any non-medicinal ingredient, or component of the container. For a complete listing, see 6 <u>DOSAGE FORMS, STRENGTHS, COMPOSITION AND</u> <u>PACKAGING</u>.

Hypersensitivity reactions, ranging from isolated skin reactions to serious systemic reactions (i.e. anaphylaxis, or anaphylactic reactions), have occurred in individuals with or without prior exposure to sugammadex (see 3 <u>SERIOUS WARNINGS AND PRECAUTIONS</u>; 8.2 <u>ADVERSE</u> <u>REACTIONS, Clinical Trial Adverse Reactions</u>).



3 SERIOUS WARNINGS AND PRECAUTIONS BOX

Serious Warnings and Precautions

- BRIDION[®] should be administered by trained healthcare providers familiar with the use, actions, characteristics, and complications of neuromuscular blocking agents (NMBA) and neuromuscular block reversal agents.
- BRIDION[®] may cause hypersensitivity reactions, including anaphylaxis or anaphylactoid reactions, on first or subsequent exposure. Clinicians should take the necessary precautions for the possibility of such reactions (see 7 WARNINGS AND PRECAUTIONS, <u>Hypersensitivity Reactions</u>; <u>8.2 ADVERSE REACTIONS, Clinical Trial Adverse Reactions</u>).

4 DOSAGE AND ADMINISTRATION

4.1 Dosing Considerations

- BRIDION[®] should be administered by trained healthcare providers familiar with the use, actions, characteristics, and complications of neuromuscular blocking agents (NMBA) and neuromuscular block reversal agents.
- Doses and timing of BRIDION[®] administration should be based on monitoring for twitch responses and the extent of spontaneous recovery that has occurred.
- The recommended dose of BRIDION[®] does not depend on the anesthetic regimen, but rather on the level of neuromuscular blockade to be reversed. The anesthetic regimen may affect the recovery of the respiratory function and the reversal of the neuromuscular blockade independent of the reversal with BRIDION[®].
- BRIDION[®] should be used only for reversal of neuromuscular blockade induced with rocuronium or vecuronium in patients 2 years of age and older.
- The use of BRIDION[®] to reverse neuromuscular blockade induced by other steroidal neuromuscular blockers is not recommended. It does not reverse the blockade induced by nonsteroidal neuromuscular blocking agents such as succinylcholine or benzylisoquinolinium compounds (e.g. atracurium and cisatracurium).

4.2 Recommended Dose and Dosage Adjustment

- **Pediatrics (<2 years of age):** Health Canada has not authorized an indication for use in children below the age of 2.
- **Pediatrics (2-17 years of age):** As for adults, the dose calculation is based on actual body weight. In children and adolescents (2-17 years of age):

A dose of 2 mg/kg BRIDION^{\circ} is recommended when spontaneous recovery has reached the reappearance of T₂ (moderate blockade) following rocuronium or vecuronium induced neuromuscular blockade.

A dose of 4 mg/kg BRIDION[®] is recommended for reversal of rocuronium or vecuronium induced blockade if spontaneous recovery has reached at least 1-2 post-tetanic counts (PTC), and there is no twitch response to train-of-four (TOF) stimulation (deep blockade).

Immediate reversal in pediatric patients has not been studied. Caution should be exercised when using doses exceeding 4 mg/kg.

Adults: BRIDION[®] can be used to reverse different levels of rocuronium or vecuronium induced neuromuscular blockade to recovery defined as a train-of-four (TOF) (T₄/T₁) ratio of 0.9. The dose calculation is based on actual body weight. (see 10.2 CLINICAL PHARMACOLOGY, <u>Pharmacodynamics</u>).

A dose of 2.0 mg/kg BRIDION^{$^{\circ}$} is recommended when spontaneous recovery has reached the reappearance of T₂ (moderate blockade) following rocuronium or vecuronium induced neuromuscular blockade.

A dose of 4.0 mg/kg BRIDION[®] is recommended for reversal of rocuronium or vecuronium induced blockade if spontaneous recovery has reached at least 1-2 post-tetanic counts (PTC), and there is no twitch response to train-of-four (TOF) stimulation (deep blockade) following administration of rocuronium or vecuronium induced neuromuscular blockade.

A dose higher than 4 mg/kg BRIDION[®] is not recommended for routine reversal of neuromuscular blockade induced by rocuronium or vecuronium, as it has not been studied and is possibly associated with higher incidence of hypersensitivity reactions.


Moderate blockade	2 mg/kg
(Reappearance of second twitch [T ₂] on TOF)	
Deep blockade	4 mg/kg
(1-2 post-tetanic counts [PTCs]), TOF-count 0	

Table 1: BRIDION[®] Dosing Guide

For immediate reversal, a dose of 16 mg/kg BRIDION[®] is recommended only if there is an urgent or emergent need to reverse neuromuscular blockade following administration of a single dose of 1.2 mg/kg rocuronium for intubation. The efficacy of 16 mg/kg BRIDION[®] for such use was studied in surgical patients without airway emergency. The efficacy of the 16 mg/kg dose of BRIDION[®] following administration of vecuronium has not been studied (see 10 <u>CLINICAL PHARMACOLOGY</u>)

This dose is associated with a 1-2% risk of an anaphylaxis in addition to higher frequencies of other less serious hypersensitivity reactions in studies of healthy volunteers (see 10 <u>CLINICAL PHARMACOLOGY</u>).

Immediate reversal in children and adolescents has not been studied.



 Waiting Times for Re-Administration of Neuromuscular Blocking Agents for Intubation Following Reversal with BRIDION[®]: A minimum waiting time is necessary before administration of a steroidal neuromuscular blocking agent after administration of BRIDION[®]. Recommendations are based upon a clinical study in healthy volunteers and simulations from a PK-PD model; the actual clinical patient response may vary significantly (see <u>10 CLINICAL PHARMACOLOGY</u>).

If neuromuscular blockade is required before the recommended waiting time has elapsed, use a nonsteroidal neuromuscular blocking agent. The onset of a depolarizing neuromuscular blocking agent might be slower than expected, because a substantial fraction of postjunctional nicotinic receptors can still be occupied by the neuromuscular blocking agent.

For re-administration of rocuronium and vecuronium, the suggested minimum waiting time is outlined in the table below.

Minimum Waiting time	NMBA and dose to be administered
5 minutes	1.2 mg/kg rocuronium
4 hours	0.6 mg/kg rocuronium or 0.1 mg/kg vecuronium

Table 2. Re-administration of rocuronium or vecuronium after routine reversal (up to 4 mg/kg BRIDION[®])

When rocuronium 1.2 mg/kg is administered within 30 minutes after reversal with BRIDION[®], the onset of neuromuscular blockade may be delayed up to approximately 4 minutes and the duration of neuromuscular blockade may be shortened up to approximately 15 minutes.

For re-administration of rocuronium or administration of vecuronium after reversal of rocuronium with 16 mg/kg BRIDION[®], a waiting time of 24 hours is suggested.

Renal Impairment: BRIDION[®] is not recommended for use in patients with severe (CrCl <30 mL/min) renal impairment including those requiring dialysis (see <u>7 WARNINGS AND</u> <u>PRECAUTIONS</u>).

For mild and moderate renal impairment (creatinine clearance between ≥30 and <80 mL/min), the dose recommendations are the same as for adults without renal impairment (see <u>10.3 CLINICAL PHARMACOLOGY, Pharmacokinetics</u>).

The recommended waiting time in patients with mild or moderate renal impairment for reuse of 0.6 mg/kg rocuronium or 0.1 mg/kg vecuronium after reversal with up to 4 mg/kg BRIDION[®] should be 24 hours. If a shorter waiting time is required, the rocuronium dose for a new neuromuscular blockade should be 1.2 mg/kg.

Hepatic impairment: The dose recommendations are the same as for <u>Adults</u> as BRIDION[®] is mainly excreted renally. Recovery times may be prolonged (see <u>7 WARNINGS AND</u> <u>PRECAUTIONS</u>). In patients with hepatic impairment accompanied by coagulopathy, hemostasis may be affected (see <u>7 WARNINGS AND PRECAUTIONS – Effect on hemostasis</u>).

- Cardiac Patients: In patients with a history of cardiac disease (e.g., patients with ischemic heart disease, chronic heart failure, or arrhythmia), no dosage adjustment is necessary. General caution is advised, as these patients are more vulnerable (see <u>7 WARNINGS AND</u> <u>PRECAUTIONS</u>).
- **Pulmonary Patients:** In patients with a history of pulmonary complications, no dosage adjustment is necessary. General caution is advised as these patients are more vulnerable (see <u>7 WARNINGS AND PRECAUTIONS</u>).
- Obese Patients: In obese patients, including morbidly obese patients, the dose of BRIDION[®] should be based on actual body weight. The same dose recommendations as for <u>Adults</u> should be followed.

4.3 Reconstitution


Not applicable.

4.4 Administration

BRIDION[®] should be administered intravenously as a single bolus injection. The bolus injection should be given rapidly, within 10 seconds into an existing intravenous line. The infusion line should be adequately flushed (e.g. with 0.9 % sodium chloride) between administration of BRIDION[®] and other drugs. Examine the site of intravenous line for any signs of leakage.

For pediatric patients, BRIDION[®] 100 mg/mL may be diluted to a concentration of 10 mg/mL, using sodium chloride 9 mg/mL (0.9%), to increase the accuracy of dosing in the pediatric population. To prepare the required dose, aseptically transfer all the contents of the 2 mL single-dose vial of BRIDION[®] (100 mg/mL) to a bottle (or intravenous bag) containing 18 mL of 0.9% sodium chloride injection in order to achieve a final concentration of 10 mg/mL sugammadex. The diluted solution can be stored up to 48 hours refrigerated (5°C) or at room temperature (25°C) (see <u>11 STORAGE, STABILITY AND DISPOSAL</u>).

BRIDION[®] can be injected into the intravenous line of a running infusion with the following intravenous solutions:
0.9% sodium chloride,
5% dextrose, Gelofusine,
0.45% sodium chloride and 2.5% dextrose,
Ringers lactate solution,
Ringers solution,
Lactec, Lactec D and G,
Hespander,
Veen-F,



Physio 140, 5% dextrose and 0.9% sodium chloride and isolyte P with 5% dextrose.

BRIDION[®] must not be mixed with other medicinal products except those listed above. Physical incompatibility was observed with verapamil, ondansetron and ranitidine.

4.5 Missed Dose

Not applicable.

4.6 Image Acquisition and Interpretation

Not applicable.

4.7 Instructions for Preparation and Use

Not applicable.

4.8 Radiation Dosimetry

Not applicable.

5 OVERDOSAGE

In clinical studies, 1 case of an accidental overdose with 40 mg/kg was reported without any significant side effects. In a human tolerance study, BRIDION[®] was tolerated well in doses up to 96 mg/kg. BRIDION[®] can be removed using hemodialysis with a high flux filter, but not with a low flux filter. Based upon clinical studies, BRIDION[®] concentrations in plasma are reduced by about 70% after a 3 to 6-hour dialysis session.

For management of a suspected drug overdose, contact your regional poison control centre.

6 DOSAGE FORMS, STRENGTHS, COMPOSITION AND PACKAGING

Route of Administration	Dosage Form / Strength	All Nonmedicinal Ingredients		
Intravenous	Solution for injection, 100 mg/mL (as sugammadex sodium)	hydrochloric acid (for pH adjustment), sodium hydroxide (for pH adjustment), water for injection		

Table 3 – Dosage Forms, Strengths, Composition and Packaging

BRIDION[®] is supplied as a solution for injection containing 100 mg/mL of sugammadex as sugammadex sodium (108.8 mg/mL). Vials contain a clear and colorless to slightly yellow-brown solution. The pH is between 7 and 8 and osmolality is between 300 and 500 mOsm/kg.

100 mg/mL sugammadex is equivalent to 108.8 mg/mL of sugammadex sodium with up to 7 mg/mL mono-OH derivative.

Each vial of BRIDION[®] contains the following inactive ingredients: hydrochloric acid (for pH adjustment), sodium hydroxide (for pH adjustment), water for injection

Single use injection vials of hydrolytic resistant glass, type I JP/USP/Ph. Eur. closed with grey chlorobutyl rubber closures. The rubber closures are held in position on the glass vials by rollon aluminium crimp-caps with a "flip-off" seal. The rubber stopper of the vial does not contain latex. Pack sizes contain presentations of 2 mL (10 vials) or 5 mL (10 vials).

Description

Not applicable.

6.1 Physical Characteristics

Not applicable.

6.2 External Radiation

Not applicable.

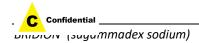
7 WARNINGS AND PRECAUTIONS

Please see <u>3 SERIOUS WARNINGS AND PRECAUTIONS BOX</u>.

General

Hypersensitivity Reactions:

A designated clinical trial in 375 healthy volunteers given up to 3 doses of placebo or sugammadex shows that sugammadex may cause hypersensitivity reactions, including on first exposure. The observed rates were 1.3% (1/76) on placebo, 6.6% (10/151) on 4 mg/kg, and 9.5% (14/148) on 16 mg/kg. One case of anaphylaxis was seen in the group on 16 mg/kg (0.7%, 1/148). Anaphylaxis and anaphylactoid reactions have also been reported in the postmarketing setting, including at doses in the range of 2 - 4 mg/kg. The most commonly described clinical features in reports of anaphylaxis were dermatologic symptoms (including urticaria, rash, erythema, flushing and skin eruption); and clinically important hypotension often requiring the use of vasopressors for circulatory support. In addition, prolonged hospitalization and/or the use of additional respiratory support until full recovery (reintubation, prolonged intubation, manual or mechanical ventilation) have been noted in a number of the anaphylaxis reports.



The mechanism of the hypersensitivity reactions is not well understood. Laboratory indicators of a specific immune-mediated reaction may or may not be present.

Cardiovascular

• Marked Bradycardia:

Marked bradycardia has been observed within minutes after the administration of sugammadex for reversal of neuromuscular blockade. Isolated cases of bradycardia with cardiac arrest have been reported (see 8 <u>ADVERSE REACTIONS</u>). Patients should be closely monitored for hemodynamic changes during and after reversal of neuromuscular blockade. Treatment with anti-cholinergic agents such as atropine should be administered if clinically significant bradycardia is observed.

• Cardiac Electrophysiology:

BRIDION[®], administered at doses of up to twice the maximum recommended dose, does not have clinically relevant effects on the QTc interval (see <u>10.2 CLINICAL PHARMACOLOGY</u>, <u>Pharmacodynamics</u>).

Hematologic

• Effect on Hemostasis:

Sugammadex doses up to 16 mg/kg were associated with limited (≤25%) and transient (≤1 hour) increases in the coagulation parameters activated partial thromboplastin time (aPTT) and prothrombin time international normalized ratio [PT(INR)] in healthy volunteers. In surgical patients concomitantly treated with an anticoagulant, small and transient increases were observed in aPTT and PT(INR) associated with sugammadex 4 mg/kg, which did not translate into an increased bleeding risk with sugammadex compared with usual treatment.

In *in vitro* experiments additional aPTT and PT (INR) prolongations were noted for sugammadex in combination with vitamin K antagonists, unfractionated heparin, low molecular weight heparinoids, rivaroxaban and dabigatran up to ~25% and ~50% at C_{max} levels of sugammadex corresponding to 4 mg/kg and 16 mg/kg doses, respectively.

Since bleeding risk has not been studied systematically at higher doses than sugammadex 4 mg/kg, coagulation parameters should be carefully monitored according to routine clinical practice in patients with known coagulopathies and in patients using anticoagulants who receive a dose of sugammadex higher than 4 mg/kg.

Hepatic

In patients with hepatic impairment, recovery times may be prolonged. In patients with hepatic impairment accompanied by coagulopathy, hemostasis may be affected (see <u>7</u> WARNINGS AND PRECAUTIONS, Hematologic).

Neurologic

• Driving and Operating Machinery:

BRIDION[®] is not expected to have an effect on alertness and concentration, or on the recovery from anesthetics. The patient's ability to drive and use machines must be assessed based on adequate recovery of motor strength and coordination, as well as mental alertness and concentration. Exercise caution when driving or operating a vehicle or potentially dangerous machinery.

 Use in Intensive Care Unit (ICU): BRIDION[®] has not been investigated in the ICU setting

Peri-Operative Considerations

• Anesthetic Complication:

The depth of anesthesia should be carefully monitored and maintained whenever a neuromuscular relaxant is used, as well as when its effects are reversed. If neuromuscular blockade is reversed while anesthesia is continued, anesthetic management may need to be adjusted as clinically indicated (see 8 <u>ADVERSE REACTIONS</u>).

When neuromuscular blockade was reversed in the middle of anesthesia in clinical trials, i.e. when investigating urgent reversal, signs of light anesthesia were noted occasionally (movement, coughing, grimacing and suckling of the tracheal tube).

Awareness under surgical anesthesia is a serious complication associated with excessive neuromuscular blockade without adequate analgesia and sedation. Excessive use of rocuronium or vecuronium may potentially obscure the signs of inadequate anesthesia. Its use without adequate management of the depth of anesthesia is associated with an increase frequency of this complication. Such practice should be avoided even when BRIDION[®] can be used to accelerate the reversal of deep neuromuscular blockade induced by rocuronium or vecuronium.

After reversal of neuromuscular blockade with BRIDION[®], care must be taken to assess the recovery from the effects of the anesthetics, while observing any signs of hypersensitivity reactions. Clinical trial data indicate that the speed of emergence from anesthesia may vary considerably from patient to patient, depending on the residual effects of the anesthetics given during surgery.

• Delayed Recovery:

Prolonged recovery times after administration of BRIDION[®] are possible. Patients should be monitored for adequate recovery. Conditions associated with prolonged circulation time such as cardiovascular disease, old age, severe renal impairment, or edematous state (e.g., severe hepatic impairment) may be associated with longer recovery times.

- Respiratory Function Monitoring During Recovery:
- Ventilatory support is mandatory for patients until adequate spontaneous respiration is restored following reversal of neuromuscular blockade. Even if recovery from neuromuscular blockade is complete, other medicinal products used in the peri- and postoperative period could depress respiratory function and therefore ventilatory support might still be required.
- Risk of Prolonged Neuromuscular Blockade: In clinical trials, a small number of patients experienced a delayed or minimal response to the administration of BRIDION[®]. Adequate anesthetic management, including ventilation support is mandatory until the patient has adequately emerged from anesthesia.
- Risk of Recurrence of Neuromuscular Blockade:

Patients should be monitored for recurrence of neuromuscular blockade after reversal. Should neuromuscular blockade reoccur following extubation, adequate ventilation should be provided. The use of lower than recommended doses may lead to an increased risk of recurrence of neuromuscular blockade after initial reversal and is not recommended (see 8 <u>ADVERSE REACTIONS</u>).

Renal Impairment

BRIDION[®] is known to be substantially excreted by the kidney and is not recommended for use in patients with severe renal impairment (creatinine clearance <30 mL/min) due to insufficient safety information combined with the prolonged and increased overall exposure in these patients [see 10.3 CLINICAL PHARMACOLOGY, Pharmacokinetics].

Effect of mild or moderate renal impairment (creatinine clearance ≥30 and ≤80 mL/min) on sugammadex PK and PD was obtained from a study in elderly patients. Although clearance of drug decreased in elderly subjects with mild and moderate renal impairment, there was no significant difference in the ability of sugammadex to reverse the pharmacodynamic effect of rocuronium. Hence, no dosage adjustment is necessary for mild and moderate renal impairment.

7.1 Special Populations

7.1.1 Pregnant Women

Surgery: No clinical data are available for the use of BRIDION[®] in pregnant women undergoing surgery.

Labour and Delivery: No clinical data are available for the use of BRIDION[®] in women during labour and delivery.

A series of repeat-dose reproductive safety studies were conducted in rats and rabbits. No teratogenicity was found at any doses studied during embryo-fetal development studies. In a prenatal and postnatal study, increased postnatal loss was found in drug treatment groups. No drug-related effects on parturition were observed. (see 16 <u>NON-CLINICAL TOXICOLOGY</u>, <u>Reproductive Toxicology</u>).

7.1.2 Breast-feeding

Excretion of BRIDION[®] in human milk has not been studied. BRIDION[®] is excreted into milk in rats with a maximum level of 0.22% of the dose per gram milk, which decreases when plasma levels decrease. Oral exposure via milk does not induce any effects on survival, body weight and physical or behavioral developmental parameters monitored in newborn rats in peri- and postnatal development studies.

7.1.3 Pediatrics

Pediatrics (2-17 years of age):

Safety and efficacy data support the use of BRIDION[®] for routine reversal in children aged from 2 years.

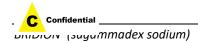
Immediate reversal in children and adolescents has not been investigated. Caution should be exercised when using doses exceeding 4 mg/kg.

Pediatrics (<2 years of age):

Based on the data submitted and reviewed by Health Canada, the safety and efficacy of BRIDION[®] in pediatric patients below 2 years of age has not been established; therefore, Health Canada has not authorized an indication for the use of BRIDION[®] in this population (see <u>1.1 INDICATIONS, Pediatrics</u>).

7.1.4 Geriatrics

In a clinical study in the elderly, after administration of BRIDION[®] at reappearance of T₂ following a rocuronium induced blockade, the median time to recovery of the T₄/_{T1} ratio to 0.9 in adults (18-64 years) was 2.2 minutes, 2.6 minutes in elderly adults (65-74 years), and 3.6 minutes in very elderly adults (75 years or more). Even though the recovery times in elderly tend to be slower, the same dose recommendation as for adults should be followed (see <u>4.2</u> <u>DOSAGE AND ADMINISTRATION, Recommended Dose and Dosage Adjustment</u>).



8 ADVERSE REACTIONS

8.1 Adverse Reaction Overview

BRIDION[®] was studied in healthy volunteers and surgical patients undergoing general anesthesia to reverse the neuromuscular blockade induced with rocuronium or vecuronium, in comparison with placebo or other reversal agents. The causality of adverse events is sometimes difficult to assess in these patients. The identified Serious Adverse Drug Reactions caused by BRIDION[®] include anaphylaxis and hypersensitivity (see 2 <u>CONTRAINDICATIONS; 7</u> <u>WARNINGS AND PRECAUTIONS, Hypersensitivity</u>) and marked bradycardia (see 7 <u>WARNINGS</u> <u>AND PRECAUTIONS, Cardiovascular</u>).

In the placebo-controlled dataset, the overall frequencies of all Adverse Events (AEs) were 70.7% on rocuronium plus BRIDION[®] vs. 82.5% on rocuronium plus placebo; 88.7% on vecuronium plus BRIDION[®] vs. 95.2% on vecuronium plus placebo. The individual AEs that occurred in at least 2.0% of BRIDION[®] subjects and at least twice as frequently as in placebo subjects included cough (4.7% BRIDION[®], 2.0% placebo), airway complication of anesthesia (3.9% BRIDION[®], 0% placebo), anesthetic complication (3.4% BRIDION[®], 0.2% placebo), procedural hypotension (3.3% BRIDION[®], 1.7% placebo) and procedural complication (2.0% BRIDION[®], 0.6% placebo). In the active-controlled dataset, the overall AEs were 79.8% on rocuronium plus BRIDION[®] vs. 94.0% on vecuronium plus neostigmine. The one AEs that occurred in at least 2.0% of BRIDION[®] patients and at least twice as frequently as in neostigmine patients was hypertension (3.8% BRIDION[®], 1.5% neostigmine).

Pediatric Patients:

The safety of BRIDION[®] has been assessed in a randomized, active-controlled study of pediatric patients 2 to 17 years of age, with 242 receiving treatment with either 2 mg/kg or 4 mg/kg BRIDION. Adverse events occurring in \geq 5% of pediatric patients were bradycardia/sinus bradycardia (10% in the 2 mg/kg group; 7% in the 4 mg/kg group), nausea (6% in the 4 mg/kg group), vomiting (8% in the 2 mg/kg group; 10% in the 4 mg/kg group), incision site pain (6% in the 2 mg/kg group), procedural nausea (8% in the 2 mg/kg group; 5% in the 4 mg/kg group), procedural pain (59% in the 2 mg/kg group; 58% in the 4 mg/kg group), and procedural vomiting (6% in the 2 mg/kg group). The safety profile was generally consistent with that observed in adults.

8.2 Clinical Trial Adverse Reactions

Clinical trials are conducted under very specific conditions. The adverse reaction rates observed in the clinical trials; therefore, may not reflect the rates observed in practice and should not be compared to the rates in the clinical trials of another drug. Adverse reaction information from clinical trials may be useful in identifying and approximating rates of adverse drug reactions in real-world use.

The data described below reflect 1078 subjects exposed to BRIDION[®] and 544 to placebo in placebo-controlled trials, where subjects received anesthesia and/or neuromuscular blocking agent. The population was 18 to 91 years old, approximately equally divided between males and females, mostly ASA (American Society of Anesthesiologists) Class 1-3, and predominantly Caucasian. Most subjects on BRIDION[®] received a single dose of 2 or 4 mg/kg.

The incidence of treatment-emergent adverse events was 74% with sugammadex and 82% for placebo. Treatment-emergent adverse events occurring in $\geq 2\%$ of subjects treated with BRIDION[®] and at least twice as often compared to placebo for adult subjects who received anesthesia and/or neuromuscular blocking agent in pooled Phase I-III studies are presented in Table 4.

System Organ class	Treatment-Emergent Adverse Events (Preferred Term)	BRIDION [®] (N=1078) n (%)	Placebo (N=544) n (%)	
Injury, poisoning and procedural	Airway complication of anesthesia	42 (4)	0 (0)	
complications	Anesthetic complication	37 (3)	1 (<1)	
	Procedural hypotension	36 (3)	9 (2)	
	Procedural complication	22 (2)	3 (1)	
Respiratory, thoracic and mediastinal disorders	Cough	51 (5)	11 (2)	

Table 4: Treatment-Emergent Adverse Events Occurring in at Least 2% of Adult BRIDION®patients in Pooled Phase I-III Studies and Twice as Often in Comparison with Placebo

In clinical studies, the investigator reported terms for complications resulting from anesthesia or surgery were grouped in the adverse event categories below, and included the following:

Airway Complication of Anesthesia:

Airway complications of anesthesia included bucking against the endotracheal tube, coughing, mild bucking, arousal reaction during surgery, coughing during the anesthetic procedure or during surgery, or contra breath (spontaneous breath of patient, anesthetic procedure related).


• Anesthetic Complication:

Anesthetic complications, indicative of the restoration of neuromuscular function, include movement of a limb or the body or coughing during the anesthetic procedure or during surgery, grimacing, or suckling on the endotracheal tube. (see 7 WARNINGS AND PRECAUTIONS, Anesthetic Complication)

• Procedural Complication:

Procedural complications included coughing, tachycardia, bradycardia, movement, and increase in heart rate.

The data described below reflect 871 subjects exposed to BRIDION[®] and 881 to neostigmine in active-controlled trials, where subjects received anesthesia and a neuromuscular blocking agent. The population was 18 to 93 years old, approximately equally divided between males



and females, all ASA (American Society of Anesthesiologists) Class 1-3, and predominantly Caucasian. Most subjects on BRIDION[®] received a single dose of 2 or 4 mg/kg.

The overall incidence of treatment-emergent adverse events was 84% with sugammadex and 87% for neostigmine. The one adverse event that occurred in at least 2.0% of BRIDION[®] patients and at least twice as frequently as in neostigmine patients was hypertension (3.8% BRIDION[®], 1.5% neostigmine).

Hypersensitivity Reactions:

Hypersensitivity reactions, including anaphylaxis, have occurred in clinical trials in patients and healthy volunteers (see <u>3 SERIOUS WARNINGS AND PRECAUTIONS BOX</u>; <u>7 WARNINGS AND PRECAUTIONS</u>). In clinical trials of surgical patients these reactions were reported as infrequent (at least 1/1000, but less than 1/100) and for post-marketing reports the frequency is unknown. Anaphylaxis and anaphylactoid reactions have been reported in the post-marketing setting, including at doses in the range of 2 – 4 mg/kg. These reactions varied from isolated skin reactions to serious systemic reactions (i.e. anaphylaxis, anaphylactic shock) and have occurred in patients with no prior exposure to sugammadex. Symptoms associated with these reactions can include: flushing, urticaria, erythematous rash, (severe) hypotension, tachycardia, swelling of tongue, swelling of pharynx, bronchospasm and pulmonary obstructive events (see 7 WARNINGS AND PRECAUTIONS, <u>Hypersensitivity</u>).

Recurrence of Neuromuscular Blockade:

In clinical studies including subjects treated with rocuronium or vecuronium, in which sugammadex was administered as directed (N=2022), recurrence of neuromuscular blockade as measured by neuromuscular monitoring or clinical signs, was reported in 0.20% patients.

Bronchospasm:

In one dedicated clinical trial and in post-marketing data, in patients with a history of pulmonary complications, bronchospasm was reported as a possibly related adverse event.

Morbidly obese patients (BMI \ge 40 kg/m²):

In one dedicated clinical trial in adult patients with a body mass index (BMI) \ge 40 kg/m² (morbidly obese), the adverse reaction profile was generally similar to the profile in adult patients in pooled Phase 1 to 3 studies (see Table 4).

8.2.1 Clinical Trial Adverse Reactions – Pediatrics

Pediatrics (2-<17 years of age): In a clinical study of pediatric patients aged 2 to <17 years, the incidence of bradycardia/sinus bradycardia reported in patients treated with sugammadex 2 mg/kg or 4 mg/kg was 10% and 7%, respectively (see <u>7 WARNINGS & PRECAUTIONS</u>). The safety profile of sugammadex (2 and 4 mg/kg) was otherwise generally consistent with that observed in adults. Adverse reactions reported for adults are also relevant for pediatric patients.

8.3 Less Common Clinical Trial Adverse Reactions

Not applicable.

8.4 Abnormal Laboratory Findings: Hematologic, Clinical Chemistry and Other Quantitative Data

Not applicable.

8.5 Post-Market Adverse Reactions

The following adverse reactions have been identified during post-approval use of BRIDION[®]. Because these reactions are reported voluntarily from a population of uncertain size, it is not always possible to reliably estimate their frequency or establish a causal relationship to drug exposure.

- Cardiac Disorders: Cases of marked bradycardia and bradycardia with cardiac arrest have been observed within minutes after administration of sugammadex (see 7 <u>WARNINGS AND</u> <u>PRECAUTIONS</u>). Other cardiac rhythm abnormalities have included atrial fibrillation, atrioventricular block, cardiac/cardiorespiratory arrest, ST segment changes, supraventricular tachycardia/ extrasystoles, tachycardia, ventricular fibrillation, and ventricular tachycardia.
- General Disorders and Administration Site Conditions: Cases of BRIDION[®] not having the intended effect.
- Immune System Disorders: Hypersensitivity events including anaphylactic shock, anaphylactic reaction, anaphylactoid reaction, and Type 1 hypersensitivity have been reported.
- Respiratory, Thoracic, and Mediastinal Disorders: Events of laryngospasm, dyspnea, wheezing, pulmonary edema, and respiratory arrest have been reported.

9 DRUG INTERACTIONS

9.1 Serious Drug Interactions

Not applicable.

9.2 Drug Interactions Overview

The information reported is based on binding affinity between BRIDION[®] and other drugs, preclinical experiments, simulations of a Pharmacokinetic-Pharmacodynamic (PK-PD) model and clinical studies. Based on these data, no clinically significant pharmacodynamic interaction with other drugs are expected, with the exception of toremifene, fusidic acid and hormonal contraceptives. For these drugs, a clinical relevant interaction could not be excluded. Toremifene is not available in Canada.

No clinically relevant interactions were reported during clinical development including with anticholinesterases, such as neostigmine, pyridostigmine, and edrophonium, or muscarinic blockers, such as glycopyrrolate and atropine.

No formal interaction studies have been performed in the pediatric population. The interactions for adults and the warnings in <u>8 WARNINGS AND PRECAUTIONS</u> should also be taken into account for the pediatric population.

9.3 Drug-Behavioural Interactions

Not applicable.

9.4 Drug-Drug Interactions

• Potential Interactions that Potentiate the Effect of Rocuronium or Vecuronium When drugs which potentiate neuromuscular blockade are used in the post-operative period special attention should be paid to the possibility of recurrence of neuromuscular blockade. Refer to the product monograph of rocuronium or vecuronium for a list of the specific drugs which potentiate neuromuscular blockade. In case recurrence of neuromuscular blockade is observed, the patient may require mechanical ventilation.

• Interactions Potentially Affecting the Efficacy of BRIDION[®] (see 10 <u>CLINICAL</u> <u>PHARMACOLOGY</u>)

Displacement interactions:

Pharmacokinetic-pharmacodynamic modeling indicated that administration of certain drugs after BRIDION[®], could displace rocuronium or vecuronium from BRIDION[®]. As a result, recurrence of neuromuscular blockade might be observed. In this situation, the patient may require mechanical ventilation. Administration of the drug which caused displacement should be stopped in case of an infusion. The risk of displacement reactions will be at its highest during the period representing 3 times the half-life of BRIDION[®].

For the following drugs, displacement interactions could not be excluded:

• Toremifene

For toremifene, which has a relatively high affinity for sugammadex and for which relatively high plasma concentrations might be present, some displacement of vecuronium or rocuronium from the complex with BRIDION[®] could occur. The recovery of the T_4/T_1 ratio to 0.9 could therefore be delayed in patients who have received toremifene on the same day of the operation.

• Intravenous Administration of Fusidic Acid

The use of fusidic acid in the pre-operative phase may give some delay in the recovery of the T_4/T_1 ratio to 0.9. However, no recurrence of neuromuscular blockade is expected in the post-operative phase, since the infusion rate of fusidic acid is over a period of several hours

and the blood levels are cumulative over 2-3 days. Interactions with topical products containing fusidic acid are not expected.

Interactions Potentially Affecting the Efficacy of Other Drugs (see also 10 <u>CLINICAL</u> <u>PHARMACOLOGY</u>)

Capturing interactions:

Pharmacokinetic-pharmacodynamic modeling indicated that administration of BRIDION[®] may result in binding (capturing) to certain drugs. As a result, these drugs could become less effective due to a lowering of the (free) plasma concentrations.

In this situation, the clinician is advised to consider the re-administration of the drug, the administration of a therapeutically equivalent drug (preferably from a different chemical class) and/or non-pharmacological interventions as appropriate.

• Hormonal contraceptives

In a simulation performed with a PK/PD model, it was found that the interaction between 4 mg/kg BRIDION[®] and a progestogen could lead to a decrease in progestogen exposure (34% of AUC) similar to the decrease seen when a daily dose of an oral contraceptive is taken 12 hours too late, which might lead to a reduction in effectiveness.

Therefore, the administration of a bolus dose of BRIDION[®] is considered to be equivalent to one missed daily dose of **oral** contraceptives containing a progestogen. Capturing interactions with an estrogen, namely ethinyl estradiol, are not expected to be clinically relevant. Refer to the missed dose advice in the package insert of the oral contraceptive for any actions required if an oral contraceptive is taken on the same day that BRIDION[®] is administered.

In the case of **non-oral** hormonal contraceptives, the patient must use an additional non hormonal contraceptive method for the next 7 days.

9.5 Drug-Food Interactions

Interactions with food have not been established.

9.6 Drug-Herb Interactions

Interactions with herbal products have not been established.

9.7 Drug-Laboratory Test Interactions

• Interference with Laboratory Tests

BRIDION[®] may interfere with the serum progesterone assay. Interference with the test was observed at sugammadex plasma concentrations of 100 μ g/mL which is only observed up to a maximum of 30 minutes after a 16 mg/kg dose. BRIDION[®] is not expected to interfere with an ethinyl estradiol assay.

10 CLINICAL PHARMACOLOGY

10.1 Mechanism of Action

BRIDION[®] is a modified gamma cyclodextrin which is a Selective Relaxant Binding Agent. BRIDION[®] encapsulates the neuromuscular blocking agents (NMBA) rocuronium and vecuronium and forms a complex with these agents in plasma. Following administration of BRIDION[®], a shift in the concentration gradient of the NMBA between the neuromuscular junction and plasma causes a redistribution of the NMBA away from the nicotinic receptor. It thereby reduces the amount of neuromuscular blocking agent available to bind to nicotinic receptors in the neuromuscular junction. This results in the reversal of neuromuscular blockade induced by rocuronium or vecuronium.

10.2 Pharmacodynamics

BRIDION[®] has been administered in doses ranging from 0.5 mg/kg to 16 mg/kg in dose response studies of rocuronium induced blockade (0.6, 0.9, 1.0 and 1.2 mg/kg rocuronium bromide with and without maintenance doses) and vecuronium induced blockade (0.1 mg/kg vecuronium bromide with or without maintenance doses) at different time points/depths of blockade. In these studies, a clear dose-response relationship was observed.

Cardiac Electrophysiology:

Based on a randomized, double-blind, placebo- and positive-controlled five-period crossover study, BRIDION[®] administered at single intravenous doses of 4 mg/kg and 32 mg/kg does not have clinically relevant effects on the QTc interval, the QRS duration, the PR interval, or ventricular heart rate.

10.3 Pharmacokinetics

The sugammadex pharmacokinetic parameters were calculated from the total sum of noncomplex-bound and complex-bound concentrations of sugammadex. Pharmacokinetic parameters as clearance and volume of distribution are assumed to be the same for noncomplex-bound and complex-bound sugammadex in anesthetised subjects

Distribution:

The observed steady-state volume of distribution of sugammadex is 11 to 14 liters in adult patients with normal renal function (based on conventional, non-compartmental pharmacokinetic analysis). Neither sugammadex nor the complex of sugammadex and rocuronium bind to plasma proteins or erythrocytes, as was shown *in vitro* using male human plasma and whole blood. Sugammadex exhibits linear kinetics in the dosage range of 1 to 16 mg/kg when administered as an IV bolus dose.

Metabolism:

In preclinical and clinical studies, no metabolites of sugammadex have been observed and only renal excretion of the unchanged product was observed as the route of elimination.

Elimination:

In adult anaesthetized patients with normal renal function the elimination half-life (t $_{\frac{1}{2}}$) of sugammadex is about 2 hours and the estimated plasma clearance is about 88 mL/min. A mass balance study demonstrated that >90% of the dose was excreted within 24 hours. Ninety-six percent (96%) of the dose was excreted in urine, of which at least 95% could be attributed to unchanged sugammadex. Excretion via feces or expired air was less than 0.02% of the dose. Administration of sugammadex to healthy volunteers resulted in increased renal elimination of rocuronium complex.

Special Populations and Conditions

- **Pediatrics:** Sugammadex pharmacokinetic parameters were estimated in pediatric patients 2 to 17 years of age with patients enrolled into 3 age groups (2 to <6, 6 to <12 and 12 to 17 years of age) and intravenous doses of 2 or 4 mg/kg sugammadex administered for reversal of moderate or deep neuromuscular blockade, respectively. Both clearance and volume of distribution increase with increasing age in pediatric patients. Predicted pharmacokinetic parameters of sugammadex by age group and renal function based on compartmental modeling are presented in Table 5.
- **Geriatrics:** Population pharmacokinetic analysis indicated that, beyond the effects of a decreased creatinine clearance, increased age has limited impact on sugammadex PK parameters (see 7 <u>WARNINGS AND PRECAUTIONS</u>).

Predicted pharmacokinetic parameters of sugammadex by age group and renal function based on compartmental modeling are presented in Table 5.

• **Renal Impairment:** In a pharmacokinetic study comparing patients with severe renal impairment to patients with normal renal function, sugammadex levels in plasma were similar during the first hour after dosing and thereafter the levels decreased faster in the control group. Total exposure to sugammadex was prolonged, leading to 17-fold higher exposure in patients with severe renal impairment. Low concentrations of sugammadex are detectable for at least 48 hours post-dose in patients with severe renal impairment.

In a second study comparing subjects with moderate or severe renal impairment to subjects with normal renal function, sugammadex clearance progressively decreased and $t_{1/2}$ was progressively prolonged with declining renal function. Exposure was 2-fold and 5-fold higher in subjects with moderate and severe renal impairment, respectively. Sugammadex concentrations were no longer detectable beyond 7 days post-dose in subjects with severe renal impairment.

Predicted pharmacokinetic parameters of sugammadex by age group and renal function based on compartmental modeling are presented in Table 5.

- Hepatic Impairment: BRIDION[®] is not metabolized nor excreted by the liver; therefore, dedicated trials in patients with hepatic impairment have not been conducted.
- Sex: No pharmacokinetic differences between male and female subjects were observed.
- Ethnic Origin: In a study in healthy Japanese and Caucasian subjects no clinically relevant differences in pharmacokinetic parameters were observed. Limited data do not indicate differences in pharmacokinetic parameters in Black or African Americans.
- **Obesity:** Population pharmacokinetic analysis of adult and elderly patients showed no clinically relevant relationship of clearance and volume of distribution with body weight.

In one clinical study in adult patients with a BMI \ge 40 kg/m² (morbidly obese), sugammadex 2 mg/kg and 4 mg/kg was dosed according to actual body weight (n=76) or ideal body weight (n=74). Sugammadex exposure increased in a dose-dependent, linear manner following administration according to actual body weight or ideal body weight. No clinically relevant differences in pharmacokinetic parameters were observed between these morbidly obese patients (BMI \ge 40 kg/m²) and the general population.

The impact of morbid obesity on pharmacokinetic parameters of sugammadex in pediatric patients has not been established.

Selected	patient char	acteristics		Mean Predicted PK parameters (CV*%)			
Demographics	Renal function Creatinine clearance (mL/min)		Clearance (mL/min)	Volume of distribution at steady state (L)	Elimination half- life (hr)		
Adult	Normal		100	84 (24)	13	2 (22)	
40 yrs 75 kg	Impaired	Mild Moderate Severe	50 30 10	47 (25) 28 (24) 8 (25)	14 14 15	4 (22) 7 (23) 24 (25)	
Elderly	Normal		80	70 (24)	13	3 (21)	
75 yrs 75 kg	Impaired	Mild Moderate Severe	50 30 10	46 (25) 28 (25) 8 (25)	14 14 15	4 (23) 7 (23) 24 (24)	
Adolescent	Normal		95	72 (25)	10	2 (21)	
15 yrs 56 kg	Impaired	Mild Moderate Severe	48 29 10	40 (24) 24 (24) 7 (25)	11 11 11	(23) (24) 22 (25)	
Middle Childhood	Normal		60	40 (24)	5	2 (22)	
9 yrs 29 kg	Impaired	Mild Moderate Severe	30 18 6	21 (24) 12 (25) 3 (26)	6 6 6	4 (22) 7 (24) 25 (25)	
Early Childhood	Normal		39	24 (25)	3	2 (22)	
4 yrs 16 kg	Impaired	Mild Moderate Severe	19 12 4	11 (25) 6 (25) 2 (25)	3 3 3	4 (23) 7 (24) 28 (26)	

 Table 5:
 Summary of Sugammadex Pharmacokinetic Parameters Stratified by Age and Renal Function

*CV = coefficient of variation

11 STORAGE, STABILITY AND DISPOSAL

Store between 15°C to 30°C. Protect from light. When not protected from light, the vial should be used within 5 days.

12 SPECIAL HANDLING INSTRUCTIONS

Any unused product or waste material should be disposed of in accordance with local requirements.

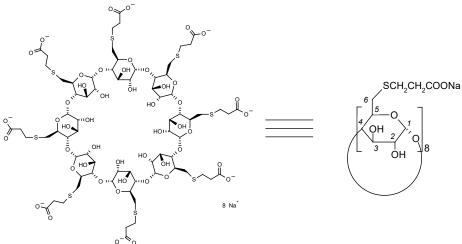
PART II: SCIENTIFIC INFORMATION

13 PHARMACEUTICAL INFORMATION

Drug Substance

- Common name: sugammadex sodium
- Chemical name: $6^{A}, 6^{B}, 6^{C}, 6^{D}, 6^{E}, 6^{F}, 6^{G}, 6^{H}$ -octakis-S-(2-carboxyethyl)- $6^{A}, 6^{B}, 6^{C}, 6^{D}, 6^{E}, 6^{F}, 6^{G}, 6^{H}$ -octathio- γ -cyclodextrin octasodium salt.
- Molecular formula: C₇₂H₁₀₄O₄₈S₈Na₈
- Molecular mass: 2178.01

Structural formula:




BRIDION[®]may contain up to 7 mg/mL of the mono OH-derivative of sugammadex. This derivative is chemically designated as 6^A , 6^B , 6^C , 6^D , 6^E , 6^G -Heptakis-S-(2-carboxyethyl)- 6^A , 6^B , 6^C , 6^D , 6^E , 6^F , 6^G -heptathio- γ -cyclodextrin sodium salt (1:7) with a molecular weight of 2067.90.

Physicochemical properties:

Appearance: Sugammadex sodium is a white to off-white powder to grainy powder. Melting point: Sugammadex sodium is a compound without a melting point or melting range. It decomposes at approximately 220°C.

Solubility:Sugammadex sodium is highly soluble in waterpH:Approximately 7.5




14 CLINICAL TRIALS

14.1 Trial Design and Study Demographics

Table 8: Overview of Clinical Efficacy Trials

Protocol no. No. of centers (country) Trial status (start-end dates)	Trial objectives	Trial design	Dosage form, Dose, route, regimen, & duration	Diagnosis (inclusion criteria)	Enrolled/ treated/ completed, by trial arm	Gender ^a M/F	Age (yr) ^a Mean/median/r ange	Primary endpoint
19.4.301 13 centers (AT, BE, DE, ES, GB, IT, SE) Complete (November 2005 - March 2006)	To demonstrate faster recovery from rocuronium or vecuronium after reversal at reappearance of T ₂ by 2.0 mg/kg sugammadex compared to 50 µg/kg neostigmine, and to evaluate the safety of 2.0 mg/kg sugammadex and 50 µg/kg neostigmine	Multi-center, randomized, parallel group, comparative, active controlled safety- assessor blinded, pivotal trial	Sugammadex: 100 mg/mL Dose: 2.0 mg/kg iv, single dose Rocuronium bromide: 10 mg/mL Dose: 0.6 mg/kg + maintenance doses, iv Vecuronium bromide: 2 mg/mL Dose: 0.1 mg/kg + maintenance doses, iv Water for Injection: 10 mL ampoules Neostigmine/ glycopyrrolate (premix): 2.5 mg/mL neostigmine and 0.5 mg/mL glycopyrrolate Dose: 50 µg/kg iv, single dose	ASA class 1 to 4, aged ≥18, scheduled for surgical procedure in supine position with a general anesthesia with the use of rocuronium or vecuronium	Rocuronium+ sugammadex: 49/48/47 Rocuronium+ neostigmine: 49/48/47 Vecuronium + sugammadex: 51/48/47 Vecuronium + neostigmine 49/45/44	Rocuronium + sugammadex : 31/17 Rocuronium + neostigmine: 24/24 Vecuronium + sugammadex : 26/22 Vecuronium + neostigmine 21/24	Rocuronium + sugammadex: 51/50/20-83 Rocuronium + neostigmine: 48/51/18-73 Vecuronium + sugammadex: 49/47/20-81 Vecuronium + neostigmine 50/51/21-81	Time from start administration of IP to recovery of the T ₄ /T ₁ ratio to 0.9
19.4.302 8 centers (USA) Complete (November 2005 -	To demonstrate faster recovery from rocuronium or vecuronium	Multicenter, randomized, parallel group, comparative, active	sugammadex: 100 mg/mL Dose: 4.0 mg/kg iv, single dose	Aged 18 years old or older, ASA Class 1 to 4, scheduled to	Rocuronium + sugammadex: 48/37/37 Rocuronium +	Rocuronium + sugammadex : 16/21	Rocuronium + sugammadex: 52/51/19-85 Rocuronium +	Time from start administration of IP to recovery of the T ₄ /T ₁ ratio to 0.9



Protocol	Trial objectives	Trial design	Dosage form,	Diagnosis	Enrolled/	Gender ^a	Age (yr)ª	Primary
no. No. of			Dose, route, regimen, &	(inclusion criteria)	treated/	M/F	Mean/median/r ange	endpoint
centers (country)			duration		completed, by trial arm			
Trial status								
(start-end dates)								
November 2006)	after reversal at a block of 1-	controlled,	Rocuronium bromide:	undergo an elective	neostigmine:	Rocuronium +	neostigmine:	
,	2	safety- assessor	10 mg/mL	surgical	40/38/37	neostigmine:	54/54/30-73	
	PTCs by 4.0 mg/kg	blinded trial	Dose: 0.6 mg/kg + maintenance	procedure under general	Vecuronium +	17/21	Vecuronium +	
	sugammadex		doses, iv	anesthesia in	sugammadex:	Manuanium	sugammadex:	
	compared with		Vecuronium	the supine position	52/46/46	Vecuronium +	50/51/25-78	
	70 µg/kg		bromide:	requiring the use of	Vecuronium +	sugammadex : 17/29	Vecuronium +	
	neostigmine and		1 mg/mL	rocuronium or	neostigmine		neostigmine	
	to evaluate the		Dose: 0.1 mg/kg + maintenance doses, iv	vecuronium for	42/36/35	Vecuronium +	57/60/29-77	
	safety of a single dose of			endotracheal		neostigmine		
	4.0 mg/kg		Sterile Water for Injection:	intubation and		21/15		
	sugammadex and 70 μg/kg		20 mL vials	maintenance of				
	neostigmine		Neostigmine:	neuromuscular blockade				
			1 mg/mL	DIOCKAUE				
			Dose: 70 μg/kg iv, single dose					
			Glycopyrrolate: 0.2 mg/mL					
			Dose: 14 μg/kg iv,					
			single dose					
19.4.310	To show a faster recovery	Multi-center, randomized,	Sugammadex: 100 mg/mL.	Subjects of ASA class 1 to	Rocuronium + sugammadex:	Rocuronium +	Rocuronium + sugammadex:	Time from start
8 centers (ES, FR, GB,	with sugammadex	safety- assessor	Dose 2.0 mg/kg	4, above or equal to the	40/34/33	sugammadex :	49/48/23-76	administration of IP to
IT) Complete	after rocuronium as	blinded, parallel group,	iv single dose	age of 18 years;		14/20		recovery of the T ₄ /T ₁ ratio
(Nov 2005- May 2006)	compared to neostigmine	active controlled	Rocuronium	scheduled for surgical	Cisatracurium + neostigmine:		Cisatracurium + neostigmine:	to 0.9
.,,	after cisatracurium	comparative trial.	bromide: 10 mg/mL. Dose	procedure under general	44/39/39	Cisatracuriu m +	42/40/22-69	
	when administered		0.6 mg/kg +	anesthesia requiring		neostigmine:		
	at reappearance		maintenance doses, iv	neuromuscular relaxation with		23/16		
	of T_2 , to evaluate the			the use of rocuronium or				
	safety of a single dose of		Cisatracurium besilate:	cisatracurium; scheduled for				



Protocol no. No. of centers (country) Trial status (start-end dates)	Trial objectives	Trial design	Dosage form, Dose, route, regimen, & duration	Diagnosis (inclusion criteria)	Enrolled/ treated/ completed, by trial arm	Gender ^a M/F	Age (yr) ^a Mean/median/r ange	Primary endpoint
	2.0 mg/kg sugammadex and 50 μg /kg neostigmine administered in adult subjects and to show a faster onset of neuromuscular blockade after 0.6 mg/kg rocuronium as compared to 0.15mg/kg cisatracurium.		2 mg/mL Dose 0.15 mg/kg + maintenance doses, iv Neostigmine/gly copyrrolate (premix): 2.5 mg/mL neostigmine and 0.5 mg/mL glycopyrrolate Dose 50 μg /kg, iv, single dose	surgical procedures in supine position				

^a Treated


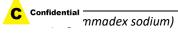
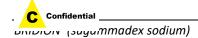


Table 8b: Overview of Clinical Efficacy Trials (adult and pediatric)

Protocol no. No. of centers (country) <i>Trial status</i> (<i>start-end</i> <i>dates</i>) 19.4.306	Trial objective	Trial design	Dosage form Route	Diagnosis (inclusion criteria)	Number of patient (n) randomized/ treated/ completed by Age Group	Genderª M/F	Mean age (SD) ^a Median (range)	Primary endpoint
19.4.306 6 (Germany, UK, Finland, France) Complete (May 2005 – May 2006)	dose-response relation of sugammadex given as a reversal agent at reappearance of T2 after 0.6 mg.kg ⁻¹ rocuronium in pediatric and adult subjects	multi-center, randomized, parallel dose- finding, safety- assessor blinded trial	Sugammadex: 100 mg/mL. iv single dose Dose 0.5 mg/kg 1.0 mg/kg 2.0 mg/kg 4.0 mg/kg Placebo Dose 0.5 mg/kg 1.0 mg/kg 2.0 mg/kg iv 4.0 mg/kg Placebo Dose 0.5 mg/kg 1.0 mg/kg Placebo	Subjects of ASA class 1 – 2 (Scheduled for general anesthesia with an anticipated duration of anesthesia of at least 60 minutes, without further need for muscle relaxation other than one single dose of 0.6 mg.kg-1 rocuronium; Scheduled for surgical procedures in the supine position)	Infants 28 d to 23 m $n = 2/2/2$ $n = 2/2/2$ $n = 1/1/1$ $n = 2/2/2$ Total $n = 8/8/8$ Children $2 - 11$ yrs $n = 6/6/6$ $n = 5/4/4$ $n = 5/4/4$ $n = 5/4/4$ Total $n = 26/24/24$ Adolescents $12 - 17$ yrs $n = 6/5/5$ $n = 6/6/6$ $n = 6/6/6$	5/1 3/2 3/2 2/2 1/3 14/10 0/5 3/3 3/3	9 (3) 9 (3-11) 8 (2) 8 (6 - 10) 9 (2) 9 (6 - 11) 6 (3) 7 (2 - 9) 9 (1) 9 (7 - 10) 8 (2) 9 (2 - 11) 14 (1) 14 (13-15) 15 (2) 15 (12 - 17) 14 (0)	time from start administration of IP to recovery of the T4/T1 ratio to 0.9
							14 (14 – 15)	



Protocol no. No. of centers (country) <i>Trial status</i> (start-end dates)	Trial objective	Trial design	Dosage form Route	Diagnosis (inclusion criteria)	Number of patient (n) randomized/ treated/ completed by Age Group	Gender ^a M/F	Mean age (SD) ^a Median (range)	Primary endpoint
					n = 6/8 ^b /8 ^b	4/4	14 (2)	
							15 (12 – 16)	
					n = 6/6/6	3/3	15 (2)	
							15 (12 – 17)	
					Total n = 30/31/31	13/18	14 (1)	
					30/31/31		15 (12 – 17)	
			Dose		Adults			
					18 - 61yrs			
			0.5 mg/kg		n = 6/6/6	4/2	41 (17)	
							46 (20-59)	
			1.0 mg/kg		n = 6/5/4	3/2	37 (8)	
							35 (28-48)	
			2.0 mg/kg iv		n = 6/5/5	4/1	38 (10)	
							39 (23-51)	
			4.0 mg/kg		n = 6/6/6	4/2	38 (14)	
							40 (18-59)	
			Placebo		n = 6/5/5	6/0	49 (12)	
							51 (27-61)	
					Total n =	21/7	41 (13)	
					30/28/27		42 (18-61)	



no.	Trial objective	Trial Design	Dose	Diagnoisis	Number of patients (n0 treated by age group	Gender M/F	Mean age (SD) Median range	Primary endpoiint
e re b n a b re - v - i	safety and efficacy in reversing both moderate and deep block after rocuronium - or vecuronium - induced NMB	Multi-center, randomized, double- blinded, parallel group, active controlled comparative trial.	2.0 mg/kg 4.0 mg/kg Neostigmine + (glycopyrrolate or Atropine) 2.0 mg/kg 4.0 mg/kg Neostigmine + (glycopyrrolate or Atropine) 2.0 mg/kg 4.0 mg/kg Neostigmine + (glycopyrrolate	categorized as ASA Physical Status Class 1, 2, or 3	2 to <6 yrs n = 22 n = 80 n = 12 Total n = 114 6 to <12 yrs n = 15 n = 64 n = 13 Total n = 92 12 to <17 yrs n = 14 n = 47 n = 19	Time to Recovery of the TOF Ratio ≥ 0.9	7.7 (4.6) 7.0 (2 to 16) 7.8 (4.4) 7.0 (2 to 16) 8.5 (4.3) 8.0 (2 to 16)	Time to Recovery of the TOF Ratio ≥ 0.9

Table 8c: Overview of Study P089

^a Treated

^b subject was randomized into the wrong age category

14.2 Study Results - Adults

BRIDION[®] can be administered to reverse moderate to deep neuromuscular blockade induced with rocuronium or vecuronium bromide:

Total n = 70

Reversal of Moderate Neuromuscular Blockade (Reappearance of T₂)

or Atropine)

Study 19.4.301 was conducted in patients that underwent elective laparoscopic or open surgical procedures that required general anesthesia. The surgical procedures were mainly endocrine, ocular, ENT, abdominal (gynecological, colorectal, urological) orthopedic, vascular, or dermatological in nature. Patients were randomly assigned to the rocuronium or vecuronium group. After the last dose of rocuronium or vecuronium, at the reappearance of T₂, 2.0 mg/kg BRIDION[®] or 50 mcg/kg neostigmine was administered randomly as a single bolus injection. The time from start of administration of BRIDION[®] or neostigmine to recovery of the T_4/T_1 ratio to 0.9 was assessed (Table 9).

Neuromuscular blocking	Treatmen	p-value*	
agent	BRIDION [®] (2.0 mg/kg)	Neostigmine	
		(50 mcg/kg)	
Rocuronium			
Ν	48	48	
Geometric mean (95% CI)	1.5 (1.3 – 1.7)	18.5 (14.3 – 23.9)	<0.0001
Median (range)	1.4 (0.9-5.4)	17.6 (3.7-106.9)	
Vecuronium			
Ν	48	45	
Geometric mean (95% CI)	2.8 (2.3 – 3.4)	16.8 (12.9 – 21.9)	<0.0001
Median (range)	2.1 (1.2-64.2)	18.96 (2.9-76.2)	

Table 9: Time (minutes) from administration of BRIDION® or neostigmine at reappearance of T2 after
rocuronium or vecuronium to recovery of the T_4/T_1 ratio to 0.9

*p-value obtained from a 2-way ANOVA on log transformed times to recovery of the T₄/T₁ ratio to 0.9

Return of the T_4/T_1 ratio to 0.9 after the reappearance of T_2 was overall faster with BRIDION[®] 2 mg/kg as compared to neostigmine 50 mcg/kg in the setting of rocuronium or vecuronium-induced neuromuscular blockade (Figures 1 and 2). The data were out of normal distribution. They were log transformed for ANOVA analysis. Correlation between T_4/T_1 ratio \ge 0.9 with clinically sufficient recovery from neuromuscular blockade endpoints is uncertain.

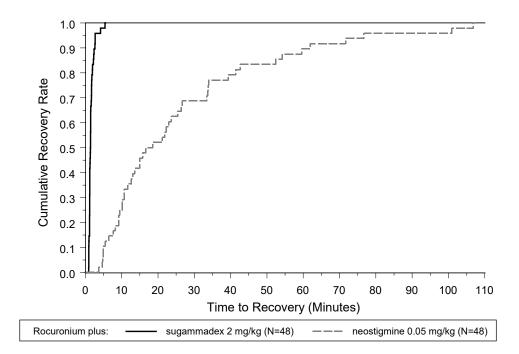
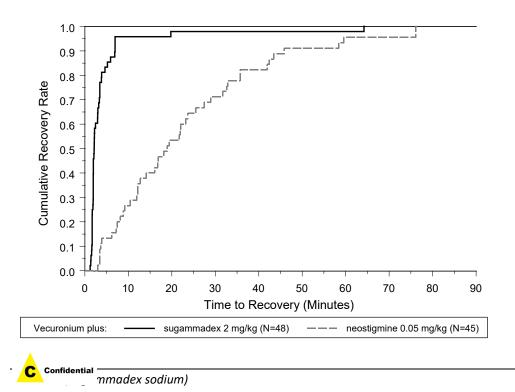


Figure 1: Time (Minutes) from Administration of BRIDION[®] or Neostigmine at the Reappearance of T_2 after Rocuronium to Recovery of the T_4/T_1 Ratio to 0.9

Figure 2: Time (Minutes) from Administration of BRIDION^{\circ} or Neostigmine at the Reappearance of T₂ after Vecuronium to Recovery of the T₄/T₁ Ratio to 0.9



In study 19.4.310, reversal by BRIDION[®] of the neuromuscular blockade induced by rocuronium was compared to the reversal by neostigmine of the neuromuscular blockade induced by cisatracurium. Patients underwent elective laparoscopic or open surgical procedures that required general anesthesia. The surgical procedures were mainly abdominal, ENT, orthopedic, or reconstructive in nature. At the reappearance of T₂ a dose of 2.0 mg/kg BRIDION[®] or 50 mcg/kg neostigmine was administered as a single bolus injection. The time from start of administration of BRIDION[®] or neostigmine to recovery of the T₄/T₁ ratio to 0.9 was assessed (Table 9). Correlation between T₄/T₁ ratio \geq 0.9 with clinically sufficient recovery from neuromuscular blockade endpoints is uncertain. Table 10 shows that BRIDION[®] provided faster reversal of neuromuscular blockade induced by rocuronium compared to neostigmine reversal of neuromuscular blockade induced by cis-atracurium.

Table 10:Time (minutes) from Administration of BRIDION® or Neostigmine at Reappearance of T_2 after
Rocuronium or Cis-atracurium to recovery of the T_4/T_1 Ratio to 0.9

Neuromuscular blocking	Treatment	p-value*	
agent	Rocuronium (0.6 mg/kg)	Cis-atracurium (0.15	
	and BRIDION [®] (2.0 mg/kg)	mg/kg) and neostigmine	
		(50 mcg/kg)	
N	34	39	
Geometric mean (95% Cl)	2.0 (1.7-2.4)	8.8 (7.4-10.4)	<0.0001
Median (range)	1.9 (0.7-6.4)	7.2 (4.2-28.2)	

*p-value obtained from a 2-way ANOVA on log transformed times to recovery of the T_4/T_1 ratio to 0.9

Reversal of Deep Neuromuscular Blockade

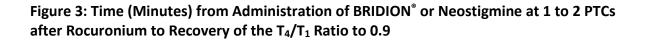
In study 19.4.302, patients underwent elective laparoscopic or open surgical procedures that required general anesthesia. The surgical procedures were mainly abdominal (gynecological, colorectal, urological), orthopedic, reconstructive, or neurological in nature. Patients were randomly assigned to the rocuronium or vecuronium group. After the last dose of rocuronium or vecuronium, at 1-2 PTCs, 4.0 mg/kg BRIDION[®] or 70 mcg/kg neostigmine was administered in a randomized order as a single bolus injection. The time from start of administration of BRIDION[®] or neostigmine to recovery of the TOF (T_4/T_1) ratio to 0.9 was assessed (Table 11).

(1-2 PTCS) after Rocuronium or Vecuronium to Recovery of the 14/11 Ratio to 0.9						
Neuromuscular blocking	Treatmen	p-value*				
agent	BRIDION [®] (4.0 mg/kg)	Neostigmine				
		(70 mcg/kg)				
Rocuronium						
Ν	37	37				
Geometric mean (95% CI)	2.9 (2.5-3.4)	50.4 (43.5-58.4)	<0.0001			
Median (range)	2.7 (1.2-16.1)	49.0 (13.3-145.7)				
Vecuronium						
Ν	47	36				
Geometric mean (95% CI)	4.5 (3.3-6.0)	66.2 (55.6-78.9)	<0.0001			
Median (range)	3.3 (1.4-68.4)	49.9 (46.0-312.7)				

Table 11:Time (minutes) from Administration of BRIDION® or Neostigmine at deep neuromuscular blockade
(1-2 PTCs) after Rocuronium or Vecuronium to Recovery of the T4/T1 Ratio to 0.9

*p-value obtained from a 2-way ANOVA on log transformed times to recovery of the T₄/T₁ ratio to 0.9

BRIDION[®] 4 mg/kg provided faster reversal of deep neuromuscular blockade induced by rocuronium or vecuronium compared to neostigmine 70 mcg/kg (Figures 3 and 4). The data were out of normal distribution. They were log transformed for ANOVA analysis. Correlation between T_4/T_1 ratio ≥ 0.9 with clinically sufficient recovery from neuromuscular blockade endpoints is uncertain.



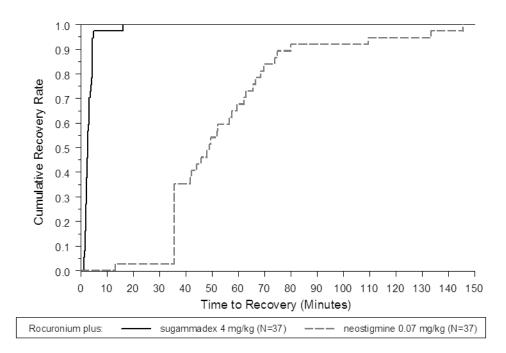
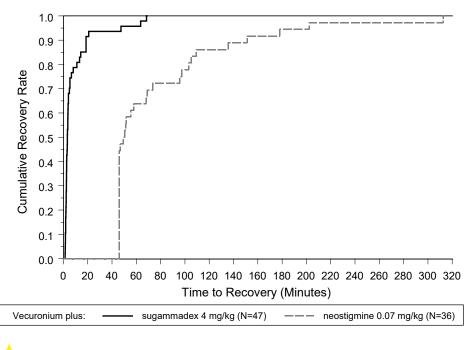


Figure 4: Time (Minutes) from Administration of BRIDION[®] or Neostigmine at 1 to 2 PTCs after Vecuronium to Recovery of the T_4/T_1 Ratio to 0.9



Morbidly obese patients (BMI \ge 40 kg/m²):

A trial of 188 adult patients who were diagnosed as morbidly obese (body mass index $\geq 40 \text{ kg/m}^2$) investigated the time to recovery from moderate or deep neuromuscular blockade induced by rocuronium or vecuronium. Patients received 2 mg/kg or 4 mg/kg sugammadex, as appropriate for level of block, dosed according to either actual body weight or ideal body weight in random, double-blinded fashion. Pooled across depth of block and neuromuscular blocking agent, the median time to recover to a train-of-four (TOF) ratio ≥ 0.9 in patients dosed by actual body weight (1.8 minutes) was statistically significantly faster (p < 0.0001) compared to patients dosed by ideal body weight (3.3 minutes).

Study results - Pediatrics

A trial of 288 patients aged 2 to < 17 years investigated the safety and efficacy of sugammadex versus neostigmine as a reversal agent for neuromuscular blockade induced by rocuronium or vecuronium. Recovery from moderate block to a TOF ratio of \geq 0.9 was significantly faster in the sugammadex 2 mg/kg group compared with the neostigmine group (geometric mean of 1.6 minutes for sugammadex 2 mg/kg and 7.5 minutes for neostigmine, ratio of geometric means 0.22, 95 % CI (0.16, 0.32), (p<0.0001)). Sugammadex 4 mg/kg achieved reversal from deep block with a geometric mean of 2.0 minutes, similar to results observed in adults. These effects were consistent for all age cohorts studied (2 to < 6; 6 to < 12; 12 to < 17 years of age) and for both rocuronium and vecuronium.

Children and adolescents: For routine reversal of rocuronium or vecuronium induced blockade at reappearance of T2 in children and adolescents (2 to 17 years) 2 mg/kg sugammadex is recommended.

A dose of 4 mg/kg sugammadex is recommended for routine reversal of rocuronium or vecuronium induced blockade if recovery has reached at least 1-2 post-tetanic counts (PTC).

Immediate reversal in children and adolescents has not been investigated.

14.3 Comparative Bioavailability Studies

Not applicable.

14.4 Immunogenicity

Not applicable.

14.5 Clinical Trials - Reference Biologic Drug

Not applicable.

15 MICROBIOLOGY

Not applicable.

16 NON-CLINICAL TOXICOLOGY

General Toxicology: Sugammadex is rapidly cleared in preclinical species, although some sugammadex is observed in bone and teeth of juvenile rats. Preclinical studies in young adult and mature rats demonstrate that sugammadex has no adverse effect on tooth color or bone quality, bone structure or bone metabolism. Sugammadex has no effect on fracture repair and fracture remodeling in rats.

Sugammadex is well tolerated in repeat dose, intravenous toxicology studies of 4-weeks duration in rats at 500 mg/kg/day and in dogs at 250 mg/kg/day. Vacuolation of renal tubular epithelium and/or transitional epithelium of the urinary bladder is consistent with high-dose, parenteral administration of a cyclodextrin in nonclinical species. However, daily administration of sugammadex has no effect on renal function and does not alter tissue morphology.

Carcinogenicity: Carcinogenicity has not been evaluated, given the intended use of sugammadex and absence of genotoxic potential.

Genotoxicity: Sugammadex did not induce gene mutations or chromosome aberrations *in vivo* or *in vitro*.

Reproductive and Developmental Toxicology: Sugammadex did not impair male or female fertility in rats at 500 mg/kg/day representing approximately 6- to 50-fold greater exposures as compared to human exposures at recommended dose levels. Further, no morphological alterations of male and female reproductive organs were noted in 4-week toxicity studies in rats and dogs. Sugammadex was not teratogenic in rat and rabbit.

A fertility and early embryonic development study in Sprague-Dawley rats in which male rats were treated daily for 29 days prior to mating and through the mating period and female rats were treated daily for 14 days prior to mating to Day 5 post-coitum via intravenous administration of sugammadex at 20, 100, and 500 mg/kg (0.2, 1, and 6 times the MRHD of 16 mg/kg, respectively, based on AUC comparison) did not show adverse effects on fertility.

In an embryofetal development study in rats, pregnant animals received daily intravenous administration of sugammadex at 0, 20, 100, and 500 mg/kg (0.2, 1, and 6-times the MRHD of 16 mg/kg/day, respectively, based on AUC comparison) during organogenesis (Gestational Days 6 - 17). No treatment related maternal and embryofetal changes were observed.

In another embryofetal development study, pregnant New Zealand white rabbits received daily intravenous administration of sugammadex at 0, 20, 65, 200 mg/kg (0.6, 2, and 8 times the MRHD, respectively, based on AUC comparison) during organogenesis (Gestational Days 6-18). Fetal body weight decreases (10 and 14%, respectively) were observed in the offspring at maternal doses of 65 mg/kg and 200 mg/kg. In addition, incomplete ossification of sternebra, and unossified 1st metacarpal were noted at a maternal dose of 200 mg/kg/day. Maternal

toxicity was also observed at 200 mg/kg. Considering the observed effects of sugammadex on bone, it is possible that these findings may be attributable to drug. There was no evidence of teratogenicity at any dose.

Special Toxicology: Bone and teeth retention of sugammadex occurred in rats after intravenous injection, with mean half-lives of 172 and 8 days, respectively. Sugammadex bound to hydroxyapatite in an *in vitro* study and distributed in the bone formation area where hydroxyapatite is present for mineralization *in vivo*.

In adult rat bone toxicity studies, a single dose of sugammadex at 2000 mg/kg (approximately 24 times the maximum recommended human dose (MRHD) of 16 mg/kg by AUC comparison) administered to adult rats caused a slight increase in bone resorption, but had no effect on teeth color. No adverse bone effects were seen following a single dose of sugammadex at 500 mg/kg (4 times the MRHD dose of 16 mg/kg based on plasma AUC comparison).

In a bone repair study, adult rats were treated with intravenous sugammadex weekly for 6 weeks at 0, 30, 120, and 500 mg/kg (approximately 0.4, 1, and 6 times the MRHD, respectively, by AUC comparison). Based on histological data, high dose animals with post-fracture treatment, showed a statistically significant increase in callus formation and decrease in bone formation, suggesting a potential for a slight delay in the bone healing process. However, there were no statistically significant effects on bone volume or bone mineral density.

Juvenile Toxicity: In a bone deposition study, sugammadex concentrations were significantly higher in juvenile rats compared to adult rats (13% vs. 3% of the administered dose, respectively) following a single intravenous (IV) dose at 30 mg/kg (0.3 times the MRHD based on adult AUC comparison).

In a juvenile animal bone toxicity study, 7-day old rats were dosed intravenously once daily for 28 days with 0, 30, 120, and 500 mg/kg sugammadex (approximately 0.1, 0.6, and 3 times the MRHD, respectively, by adult AUC comparison). Sugammadex at 120 and 500 mg/kg decreased ulna and femur bone lengths by approximately 3%, which did not recover after an 8-week treatment-free period. Reversible whitish discoloration and disturbance of enamel formation were also observed in the incisors at these dose levels. In molars, this effect was only observed at 500 mg/kg. The no-observed-effect-level (NOEL) was 30 mg/kg.

In a second juvenile animal bone toxicity study, 7-day old rats were dosed once weekly for 8 weeks with 0, 7.5, 30, and 120 mg/kg (up to 1.2 times the MRHD of 16 mg/kg based on adult AUC comparison). No adverse effects on bone or teeth were noted.

16.1 Comparative Non-Clinical Pharmacology and Toxicology

Not applicable.

17 SUPPORTING PRODUCT MONOGRAPHS

Not applicable.

PATIENT MEDICATION INFORMATION

READ THIS FOR SAFE AND EFFECTIVE USE OF YOUR MEDICINE

BRIDION[®]

solution for injection, 100 mg/mL sugammadex (as sugammadex sodium)

Read this carefully before you start taking **BRIDION**[®] and each time you get a refill. This leaflet is a summary and will not tell you everything about this drug. Talk to your healthcare professional about your medical condition and treatment and ask if there is any new information about **BRIDION**[®].

Serious Warnings and Precautions

- This drug should be administered only by trained healthcare providers familiar with the use, actions, characteristics, and complications of neuromuscular blocking agents (NMBA) and neuromuscular block reversal agents.
- This drug may cause allergic reactions. Severe allergic or allergic-like reactions can be life threatening.

What is BRIDION[®] used for?

BRIDION[®] is used to help speed up the recovery of your muscles after an operation in adults, adolescents and children 2 years of age or older.

How does BRIDION[®] work?

When you have surgery you are given drugs that help your muscles relax completely. These types of drugs are known as muscle relaxants. Rocuronium and vecuronium are a type of muscle relaxant that the doctor may give to you before your surgery. When your muscles are relaxed it makes it easier for the doctor to do the surgery. At the end of your surgery, **BRIDION**[®] is given to help get rid of the effects of these muscle relaxants.


What are the ingredients in BRIDION[®]?

Medicinal ingredients: sugammadex.

Non-medicinal ingredients: hydrochloric acid, sodium hydroxide, water for injection

BRIDION[®] comes in the following dosage forms:

Solution for Injection: 100 mg/mL



Do not use BRIDION[®] if you:

• are allergic to sugammadex or to any of the other ingredients in BRIDION[®]. Tell your doctor who will be giving you the anesthesia if you have any allergies. This includes any allergies to food or other drugs.

To help avoid side effects and ensure proper use, talk to your healthcare professional before you take BRIDION[®]. Talk about any health conditions or problems you may have, including if you:

- have heart problems
- have liver disease or have had it in the past
- have fluid retention (edema)
- have kidney disease or have had it in the past or are on dialysis. This is important as BRIDION[®] is removed from your body by the kidneys. Tell your doctor who will be giving you the anesthesia if this applies to you.
- are pregnant or might be pregnant
- are breastfeeding
- have diseases which are known to give an increased risk of bleeding (trouble with blood clotting)
- have a history of airway or lung problems

Other warnings you should know about:

Driving and using machines: Your doctor will tell you when it is safe to drive or use machines after you have been given BRIDION[®]. BRIDION[®] is not expected to have an effect on alertness or concentration.

Tell your healthcare professional about all the medicines you take, including any drugs, vitamins, minerals, natural supplements or alternative medicines.

The following may interact with [Brand name]:

The following may interact with BRIDION[®]:

- toremifene (used to treat breast cancer)
- fusidic acid (used to treat infections)

It is important that you tell your doctor who will be giving you the anesthesia if you have recently taken these medicines.

BRIDION[®] can affect hormonal contraceptives used for birth control:

BRIDION[™] can make birth control methods less effective because it reduces how much you get of the hormone progestogen. Tell your doctor if you are currently using any of the following:

- the 'Pill'
- vaginal ring
- implants
- hormonal Intra Uterine Device (IUD)

If you are:

- taking the "Pill" on the same day as BRIDION[™] is given to you, follow the instructions for a missed dose in the Pill's package insert.
- using other **non-oral** contraceptive methods (for example a vaginal ring, implant or IUD, you should use an additional non-hormonal contraceptive method (such as a condom) for the next 7 days.

Effects on blood tests:

In general, BRIDION[®] does not have an effect on laboratory tests. However, it may change the results of a blood test for progesterone (a hormone).

How to take BRIDION[®]:

BRIDION[®] will be given to you by a doctor who is trained in giving drugs used when you are having surgery. It is given through your vein as a single injection.

Usual dose:

Your doctor will determine the dose of BRIDION[™] you need. It is based on your weight and how much the muscle relaxant drugs are still affecting you.

Usual dose: 2mg - 4 mg per kg of body weight. The doctor will determine exactly how much you will be given.

Overdose:

Your doctor will be monitoring you carefully. BRIDION[®] is for hospital use only.

If you think you, or a person you are caring for, have taken too much [Brand name], contact a healthcare professional, hospital emergency department, or regional poison control centre immediately, even if there are no symptoms.

Missed Dose:

Not applicable.

What are possible side effects from using BRIDION[®]?

These are not all the possible side effects you may feel after you have been given BRIDION[®]. After your operation, if you experience any side effects that are not listed here or you notice any of your side effects getting worse, tell the doctor or nurse right away.

- Allergic reaction such as:
 - a rash or red skin
 - swelling of your tongue and/ or throat
 - shortness of breath
 - changes in blood pressure or heart rate, sometimes resulting in a serious decrease of blood pressure.
 - severe allergic or allergic-like reactions (anaphylaxis) that can be life threatening.
- Slow heart rate that can be life threatening.
- Complications during your procedure such as:
 - airway difficulties
 - changes in heart rate
 - coughing or moving.
 - light anesthesia that needs the attention of your doctor.
- Decreased blood pressure during the surgical procedure
- Return of muscle relaxation after the operation
- Shortness of breath due to muscle spasm of the airways (bronchospasm or laryngospasm) These are not all the possible side effects you may have when taking [Brand name]. If you experience any side effects not listed here, tell your healthcare professional.

If you have a troublesome symptom or side effect that is not listed here or becomes bad enough to interfere with your daily activities, tell your healthcare professional.

Reporting Side Effects

You can report any suspected side effects associated with the use of health products to Health Canada by:

- Visiting the Web page on Adverse Reaction Reporting (<u>https://www.canada.ca/en/health-canada/services/drugs-health-</u> <u>products/medeffect-canada.html</u>) for information on how to report online, by mail or by fax; or
- Calling toll-free at 1-866-234-2345.

NOTE: Contact your health professional if you need information about how to manage your side effects. The Canada Vigilance Program does not provide medical advice.

Storage:

The hospital will store BRIDION[®] according to the correct storage conditions.

If you want more information about BRIDION[®]:

- Talk to your healthcare professional
- Find the full product monograph that is prepared for healthcare professionals and includes this Patient Medication Information by visiting the <u>Health Canada website</u> or Merck Canada website <u>www.merck.ca</u> or by calling Merck Canada at 1-800-567-2594.

To report an adverse event related to BRIDION[®], please contact 1-800-567-2594.

This leaflet was prepared by Merck Canada Inc.

Last Revised: October 18, 2021

[®] Merck Sharp & Dohme B.V. Used under license.

© 2016, 2021 Merck Canada Inc. All rights reserved.